Last Updated: May 2023



# **CCC Corporate Parenting Scorecard**

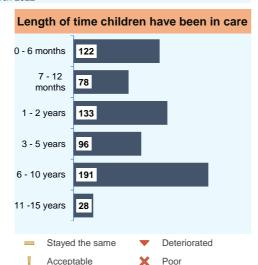
Business Intelligence Cambridgeshire County Council business.intelligence@cambridgeshire.gov.uk

# Number of children in care (CiC) on the last day of the month Target: below 546 Jun Jul Aug Sep Oct Nov Dec Jan Feb Mar Apr May

#### Staffing Average Staff Change\* Performance Caseload Children in Care 28 19 Qualified social workers Leaving Care 18 30 Personal Advisors Independent Reviewing #N/A #N/A Officers

\*Change in average caseload is from December 2021 to March 2022









## Home Stability

3+ Homes

7.6%

49 out of 647

 $\checkmark$ 

7.6% of children in Cambridgeshire's care had 3 or more different homes in the last 12 months. Out of those children who have been in care for over 2.5 years, 62.0% have been in their current home for two or more years.

In home 2+ yrs

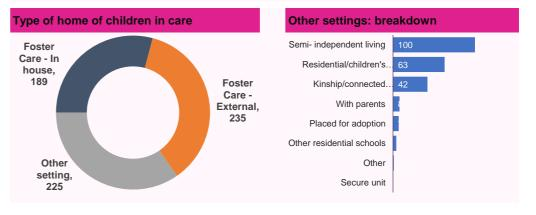
62.0%

147 out of 237





Target: below 9% Target: above 68%



### May 2023

#### **EDUCATION**

Children in care by age group

16+; 197

10 to 15; 268

5 to 9; 72

1 to 4: 76

Under 1; 23

% of school-aged children in care who have a PEP in

99.7%

367 out of 368

A Personal Education Plan (PEP) was in place for 367 children in Y1 -Y11, who were in the care of CCC and on the role of the virtual school at the end of the Spring Term 2023.

% of school-aged children in care in good or outstanding schools

269 out of 404

As of June 2022

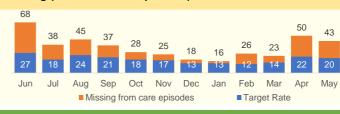
66.6% of Cambridgeshire's children in care are taught in good or outstanding schools, as at the end of June 2022.

#### **MISSING**

Children in care who go missing (with number of episodes)

Children

**Episodes** 



#### **ADOPTION**

% of children leaving care who are adopted (Year to date and by quarter)

27.9%

78 out of 280

Target: above 17%

Time to

placement

Target: below

**CARE LEAVERS** 

83.7%

479 out of 572

Timeliness of adoption process



#### **HEALTH - SERVICE STANDARDS**

Children in care whose initial health assessment was completed on time (Year to date and by quarter)

11.8%

28 out of 238

Target: above 95%

48.6%

Ω2 Ω3

44.9%

Ω4

36.2%

Q1

Q2

12.7%

2022/23

12.5%

For children adopted during the past 12 months, an average of 568 days passed between the child entering care and them moving into their adoptive home. An average of 313.0 days passed between their placement order being granted and approval of a match with their adopters.

Time to match

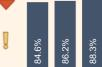
#### Children in care whose annual health assessment was completed on time

21.6%

85.3%

388 out of 455

Target: above 93%



Target: above 95%



Care Leavers who have a pathway plan in place

Children in care whose annual dental examination was completed on time

58.5%

266 out of 455 Target: above 90%

Oct

Nov Dec

19 to 21 year old care leavers who are not in employment, education or training (NEET)

23 out of 55

19 to 21 year old care leavers who live in accommodation unsuitable

8 out of 55