Last Updated: November 2020



CCC Corporate Parenting Scorecard

Business Intelligence Cambridgeshire County Council business.intelligence@cambridgeshire.gov.uk

Corporate Parenting Scorecard

November 2020

HEADLINE FIGURES

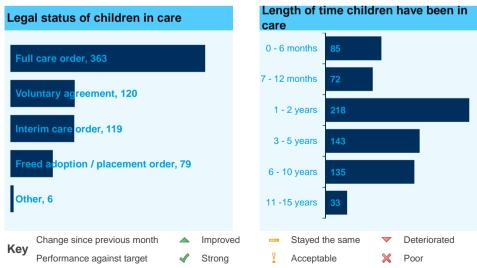
Number of children in care (CiC) on the last day of the month



Staffing


	Establishment	Average Caseload	Change*	Performance
Family Safeguarding Qualified social workers	-	17		-
Children in Care Qualified social workers	-	19.5	\checkmark	-
Leaving Care Personal Advisors	-	20.5		-
Independent Reviewing Officers	10.6	63		-

*Change in performance is from November 2020 compared to September 2020.




SERVICE STANDARDS

% of CiC reviews which were held on time (year to date, and during each month)



% of CiC statutory visits which were carried out on time (year to date, and during each month)



PLACEMENTS

Placement stability

3+ placements

7.6%

Target: below 10%

7.6% of children in Cambridgeshire's care had 3 or more different placements in the last 12 months.Out of those children who have been in care for

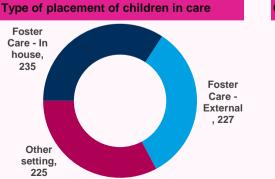
over 2.5 years, 65.5% have been in their current placement for two or more years.



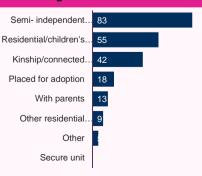
In placement 2+ yrs

65.5%

Target: above 68%



Other settings: breakdown



Corporate Parenting Scorecard

November 2020

